



West Dunbartonshire Performance Report Q2 -1st July - 30th September 2020



Working together for a safer Scotland



West Dunbartonshire Performance Report

Table of Contents

Local Fire and Rescue Service Plan Priorities	3
West Dunbartonshire Activity Summary	4
Domestic Safety - Accidental Dwelling Fires	5
Domestic Safety - Accidental Dwelling Fire Casualties	6
Unintentional Injury and Harm	7
Deliberate Fire Setting	8
Non-Domestic Fire Safety	9
Unwanted Fire Alarm Signals	10

Local Fire and Rescue Service Plan Priorities

The Local Fire and Rescue Service Plan has been developed to set out the priorities and objectives within West Dunbartonshire and allows our local authority partners to scrutinise the performance outcomes of these priorities. We will continue to work closely with our partners in West Dunbartonshire to ensure we are all **"Working Together for a Safer Scotland**" through targeting risks to our communities at a local level.

The plan has been developed to complement key partnership activity embedded across West Dunbartonshire's Community Plan and associated Delivery and Thematic plans. Through partnership working we will seek to deliver continuous improvement in our performance and effective service delivery in our area of operations.

The Local Fire and Rescue Plan for West Dunbartonshire identified six areas for demand reduction and is subject to regular monitoring and reporting through the Police & Fire and Rescue Committee. A summary of the priorities and current activity is detailed below with further detail and analysis contained within this performance report.

	Accidental Dwelling Fires	Accidental Dwelling Fire Casualties	Unintentional Injury and Harm	Deliberate Fire Setting	Non-Domestic Fire Safety	Unwanted Fire Alarm Signals
Clydebank Central Ward	4	0	2	20	1	14
Clydebank Waterfront Ward	7	0	2	19	0	20
Dumbarton Ward	4	2	3	15	0	10
Kilpatrick Ward	1	0	0	15	1	11
Leven Ward	2	0	0	7	1	18
Lomond Ward	1	0	3	7	2	7
Total Incidents	19	2	10	83	5	80
Year on Year Change	-34%	۵%	-33%	• 73%	-29%	-28%
3 Year Average Change	-14%	-40%	-42%	🔶 14%	-15%	-13%
5 Year Average Change	-12%	-13%	🔶 1%	۵% 📐	-21%	🔶 0%

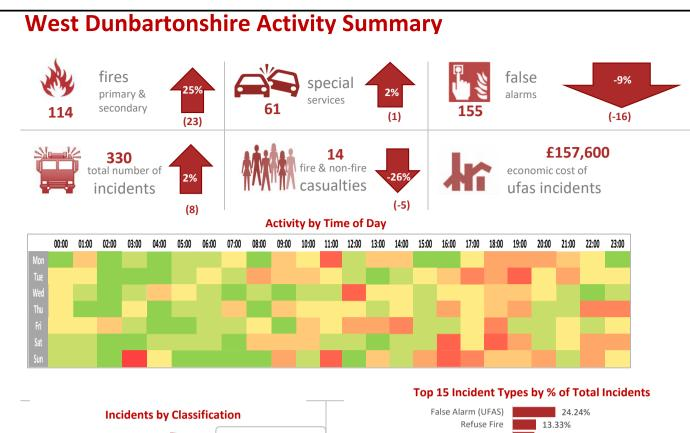
About the statistics within this report

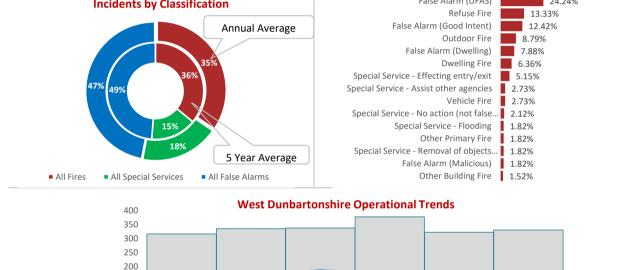
The activity totals and other statistics quoted within this report are published in the interests of transparency and openness. They are provisional in nature and subject to change as a result of ongoing quality assurance and review. Because all statistics quoted are provisional there may be a difference in the period totals quoted in our reports after local publication which result from revisions or additions to the data in our systems. The Scottish Government publishes official statistics each year which allow for comparisons to be made over longer periods of time.

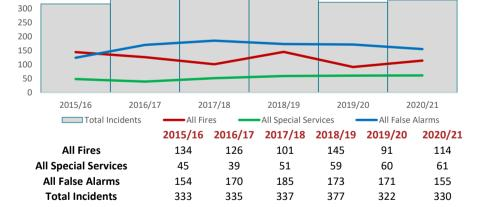
Activity levels have reduced by more than 5%

Activity levels have reduced by up to 5%

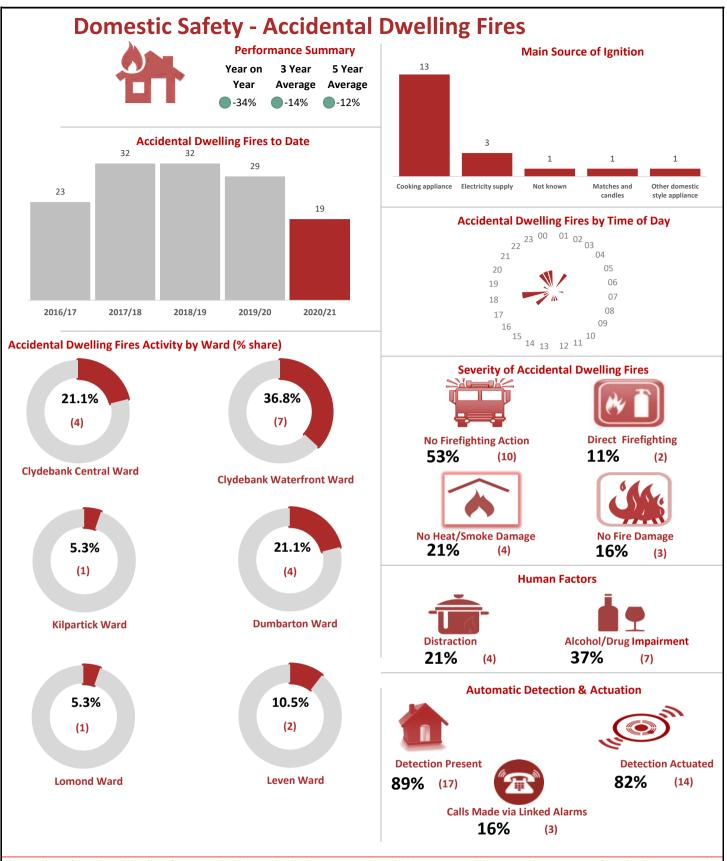
Activity levels have increased overall



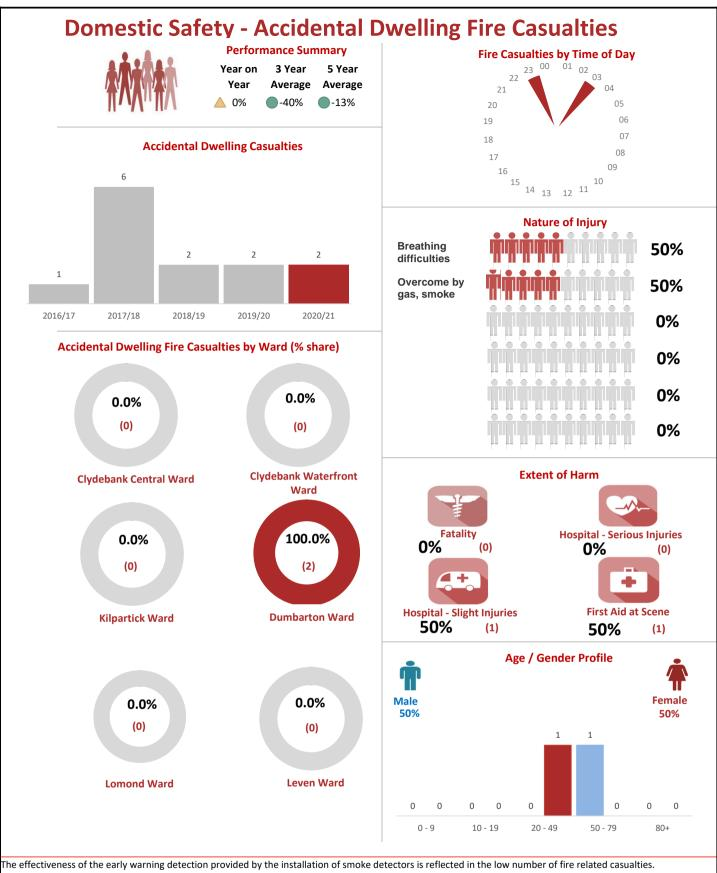




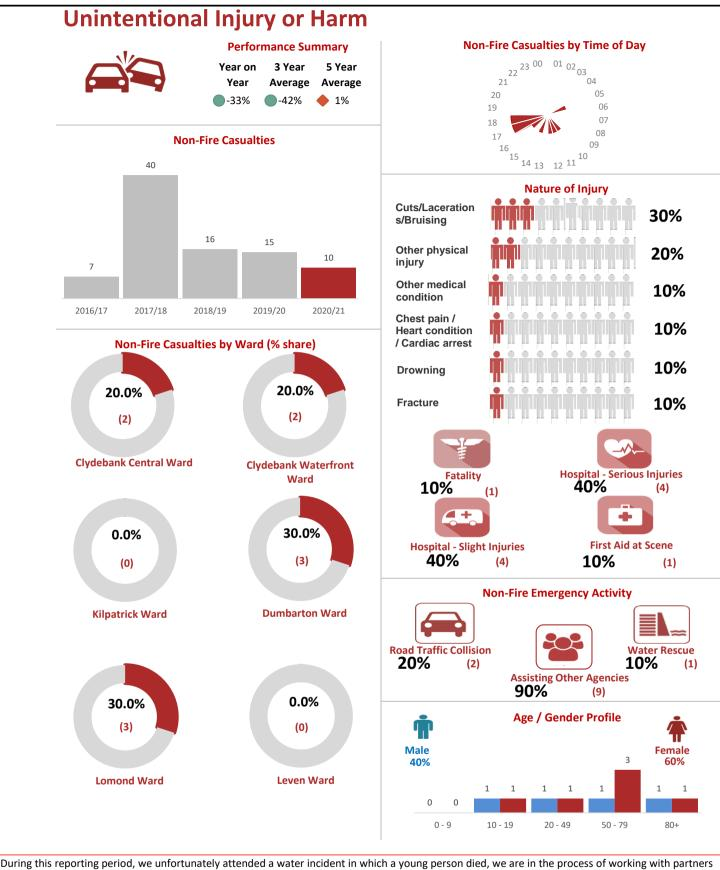
There has been an overall Increase in operational activity during this reporting period in comparison to previous years quarter two. There has also been an increase in low level anti-social behaviour incidents which generally involve grass and refuse and a marked increase in the number of deliberate fires. During this period there has been slight increase in the number of special services, however, there has been a reduction in the number of non fire related casualties and Unwanted Fire Alarm Signals.



The number of accidental dwelling fires attended has reduced when compared with the same period last year, the provision of smoke detectors and fire safety information dispensed by operational crews asssits in keeping this number relatively low and we continue to strive to reduce this number. Covid-19 has restricted our ability to carry out the number of HFSV's we would like, Operational crews and our Community Action Team have been providing Support and advice by telephone and for the people we deem to be high risk, we have visited them and provided fire safety advice and, where required, fitted smoke detectors as required.

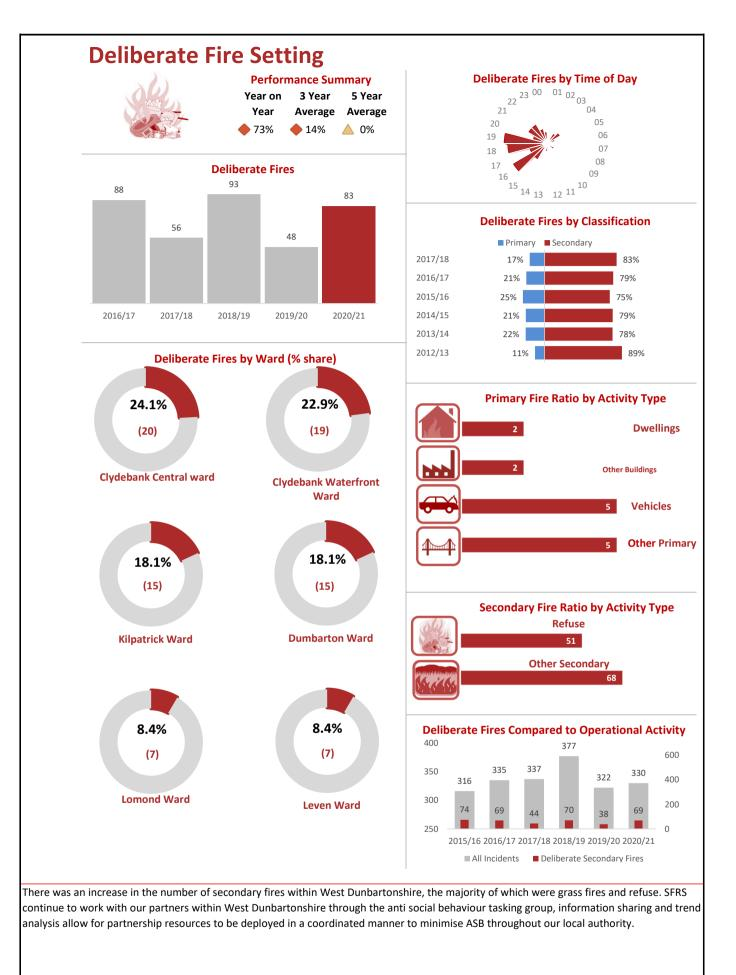


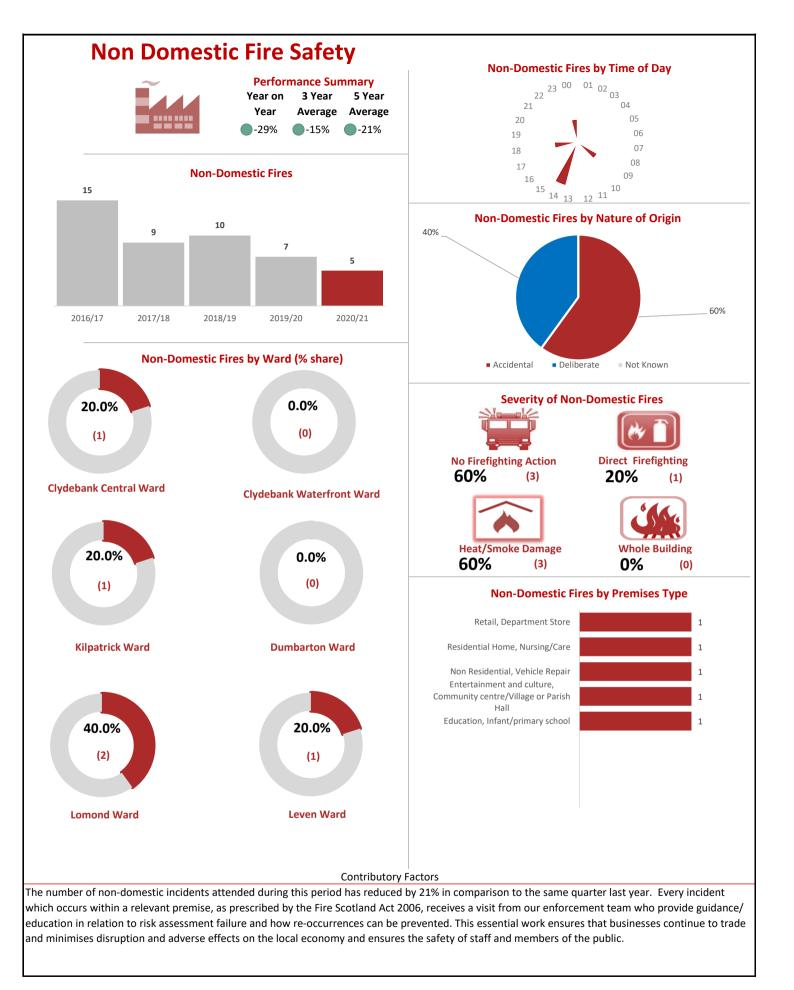
We continue to work closely with partners in producing Referral Pathways which allows us to reach the more vulnerable members or our communities and continue to offer Home Fire Safety Advice and visits to those deemed to be high are Very High risk. Our "Make the call" campaign encourages members of the public to contact SFRS if they or members of their family are Very High Risk, that is 50+, smoke, live alone and have mobility issues.

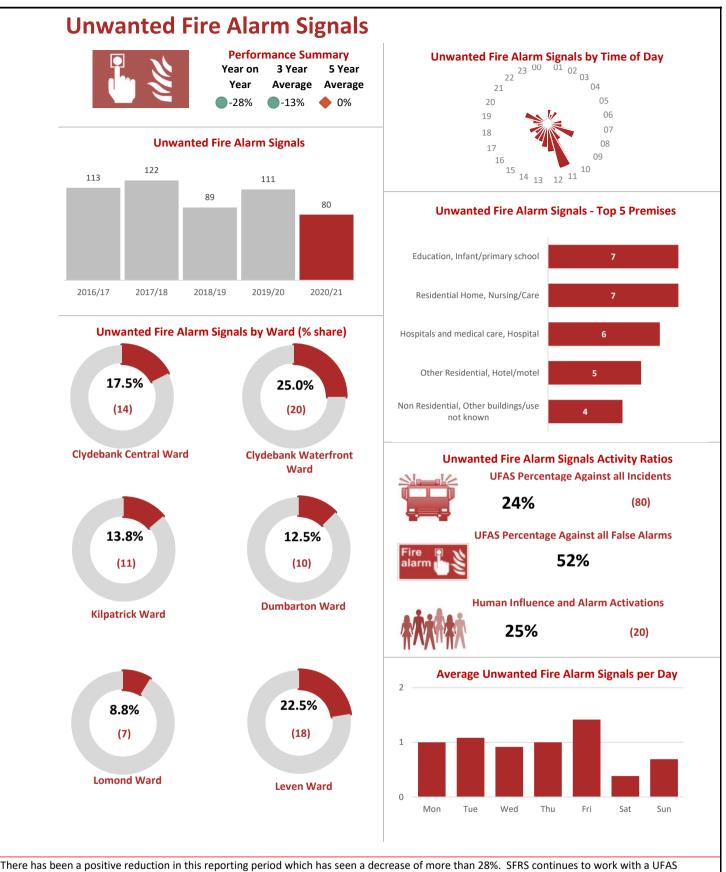


in providing education for young people on the dangers of being around water. We continue to assist partner agencies attending premises to gain access where occupants have fallen or suffering from another medical emergency.

We continue to assist partner agencies attending premises to gain access where occupants have fallen or suffering from another medical emergency. SFRS have been working along with colleagues from West Dunbartonshire Council in providing support for those most vulnerable and were shielding by doing prescription runs are the weekly shopping.







There has been a positive reduction in this reporting period which has seen a decrease of more than 28%. SFRS continues to work with a UFAS Reduction Strategy and supports businesses to try and reduce the number unwanted fire alarm signals and the impact this has on the business, schools and works being closed has also contributed to the marked reduction.